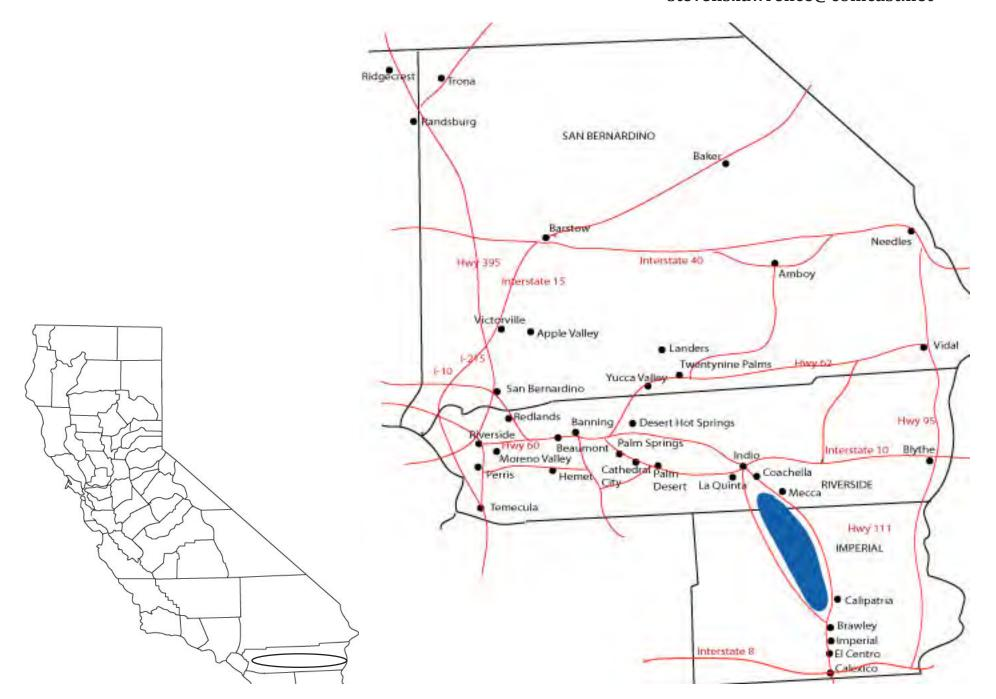
Riverside County

The old County Courthouse in Riverside. Part 7 of 9: Blythe, Coachella, Salton Sea, Mecca, Thermal.



Riverside County

© 2012 by Larry Stevens stevens.lawrence@comcast.net



Blythe





Blythe

On this trip in 2003 the city was renovating its main street. (October 2003)






Blythe



























Blythe





















Coachella was incorporated in 1946. Its population is 41,000. (February 2004)





Coachella





























Mecca

Mecca is mostly an Hispanic farm worker community of 8,000. When migrants arrive for the harvest the population balloons to 25 to 40,000. (April 2004)



Mecca (April 2004)



Mecca (April 2004)





Another farm worker community of 2,865. (April 2004)







