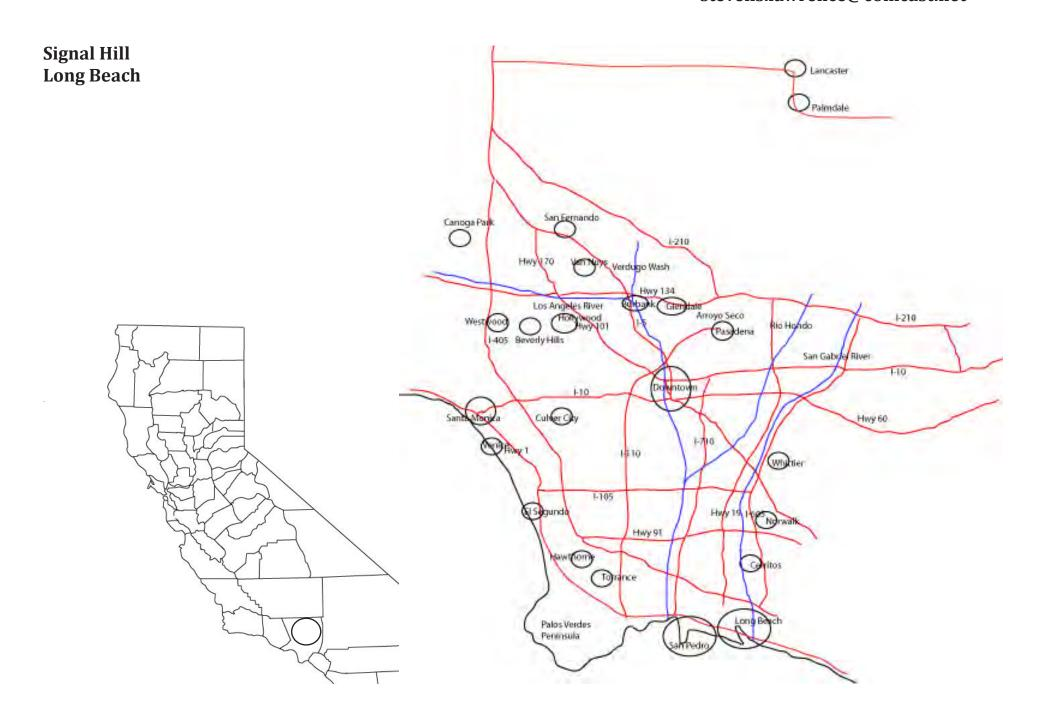
Los Angeles County The Los Angeles County Courthouse downtown. Part 15 of 25: Signal Hill, Long Beach.



Los Angeles County

© 2012 by Larry Stevens stevens.lawrence@comcast.net




Signal Hill

Signal Hill became a city in the 1920's when oil was discovered. Oil is still being pumped. (December 2009)



Signal Hill (December 2009)















The Queen Mary is a tourist attraction. (December 2003)







Long Beach (July 2004)



This is the pyramid at Long Beach State. It is the arena. (July 2004)




Long Beach (July 2004)






































































Long Beach

The city hall. This is the 36th largest city in the U.S. and the 7th largest in California. The population if 462,257. (December 2009)












Long Beach


























Long Beach



































Long Beach

